

Science First. ORELAP ID: 4101 OLCC#: 010-10233216933

20756 High Desert Court STE 6, Bend, OR 97701 (541) 299-2008

Cranberry Blood orange kegs

Lab ID: B230621-01RE1 & B230621-02RE1

Ablis CBD

Harvest / Process Lot: keg.cbo.174 METRC Batch ID: Keg.cbo.174

METRC Sample Tag: 01 Date Sampled: 06/09/23 Date Printed: 06/15/23

Potency Analysis

Analytical Method: JA-Potency-Proprietary SOP JA_009 Potency Analysis by HPLC-UV-Vis


Cannabinoids	mg/g	LOQ
THCA	<loq< td=""><td>0.0135</td></loq<>	0.0135
delta 9-THC	<loq< td=""><td>0.0135</td></loq<>	0.0135
delta 8-THC	<loq< td=""><td>0.0135</td></loq<>	0.0135
CBDA	<loq< td=""><td>0.0135</td></loq<>	0.0135
CBGA	<loq< td=""><td>0.0135</td></loq<>	0.0135
CBD	0.140	0.0135
CBG	<loq< td=""><td>0.0135</td></loq<>	0.0135
CBN	<loq< td=""><td>0.0135</td></loq<>	0.0135
CBC	<loq< td=""><td>0.0135</td></loq<>	0.0135
THCV	<loq< td=""><td>0.0135</td></loq<>	0.0135
Total CBG	<loq< td=""><td>0.0135</td></loq<>	0.0135
Total Cannabinoids	0.141	0.0135

Total THC < LOQ mg/g

Total CBD
0.140 mg/g
CBD RPD: 1.43%

Acid form of THC/CBD are decarboxylated by heat, lose 12% of original mass as CO2. Result = *bioactive* "Total" Cannabinoid accounts for decarboxylation and moisture content. Total THC = [(THCA \times 0.877) + Δ 9THC] / (100%-MC)

<LOQ - Results below the Limit of Quantitation



Science First. ORELAP ID: 4101 OLCC#: 010-10233216933

20756 High Desert Court STE 6, Bend, OR 97701 (541) 299-2008

Cranberry Blood orange kegs

Lab ID: B230621-01RE1

Ablis CBD

Harvest / Process Lot: keg.cbo.174 **METRC Batch ID:** Keg.cbo.174

METRC Sample Tag: 01 Date Sampled: 06/09/23 Date Printed: 06/15/23

Potency Analysis

Analytical Method: JA-Potency-Proprietary SOP JA_009 Potency Analysis by HPLC-UV-Vis


Cannabinoids	mg/g	LOQ Notes
THCA	< LOQ	0.0137
delta 9-THC	< LOQ	0.0137
delta 8-THC	< LOQ	0.0137
CBDA	< LOQ	0.0137
CBGA	< LOQ	0.0137
CBD	0.139	0.0137
CBG	< LOQ	0.0137
CBN	< LOQ	0.0137
CBC	< LOQ	0.0137
THCV	< LOQ	0.0137
Total CBG	< LOQ	0.0137
Total Cannabinoids	0.140	0.0137

Total THC < LOQ mg/g

Total CBD 0.139 mg/g

<LOQ - Results below the Limit of Quantitation

Acid form of THC/CBD are decarboxylated by heat, lose 12% of original mass as CO2. Result = *bioactive* "Total" Cannabinoid accounts for decarboxylation and moisture content. Total THC = [(THCA \times 0.877) + Δ 9THC] / (100%-MC)



Science First. ORELAP ID: 4101 OLCC#: 010-10233216933

20756 High Desert Court STE 6, Bend, OR 97701 (541) 299-2008

Cranberry Blood orange kegs

Ablis CBD


Laboratory ID: B230621-01RE1

Quality Control Potency

Batch: B23F113 - BB Potency

Blank(B23F113-	-BLK1)						
Analyte	Result	LOQ	Units	%Recovery Limits	Extracted	Analyzed	Notes
THCA	< LOQ	0.179	mg/g		06/12/23 14:55	06/13/23 08:31	
delta 9-THC	< LOQ	0.179	mg/g		06/12/23 14:55	06/13/23 08:31	
CBGA	< LOQ	0.179	mg/g		06/12/23 14:55	06/13/23 08:31	
CBDA	< LOQ	0.179	mg/g		06/12/23 14:55	06/13/23 08:31	
CBD	< LOQ	0.179	mg/g		06/12/23 14:55	06/13/23 08:31	
CBN	< LOQ	0.179	mg/g		06/12/23 14:55	06/13/23 08:31	
CBG	< LOQ	0.179	mg/g		06/12/23 14:55	06/13/23 08:31	
delta 8-THC	< LOQ	0.179	mg/g		06/12/23 14:55	06/13/23 08:31	
CBC	< LOQ	0.179	mg/g		06/12/23 14:55	06/13/23 08:31	
Total CBG	< LOQ	0.179	mg/g		06/12/23 14:55	06/13/23 08:31	
THCV	< LOQ	0.179	mg/g		06/12/23 14:55	06/13/23 08:31	

LCS(B23F113-E	3S1)						
Analyte	% Recovery	LOQ	Units	%Recovery Limits	Extracted	Analyzed	Notes
THCA	94.4	1.19	mg/g	90-110	06/12/23 14:55	06/13/23 08:31	
delta 9-THC	106	1.19	mg/g	90-110	06/12/23 14:55	06/13/23 08:31	
CBDA	96.4	1.19	mg/g	90-110	06/12/23 14:55	06/13/23 08:31	
CBD	98.8	1.19	mg/g	90-110	06/12/23 14:55	06/13/23 08:31	
delta 8-THC	99.9	1.19	mg/g	90-110	06/12/23 14:55	06/13/23 08:31	



Science First. ORELAP ID: 4101 OLCC#: 010-10233216933

20756 High Desert Court STE 6, Bend, OR 97701 (541) 299-2008


Cranberry Blood orange kegs

Ablis CBD

Laboratory ID: B230621-01RE1

Notes and Definitions

- B Analyte detected in method blank, but not associated samples.
- B2 Analyte detected in sample and associate methold blank.
- C Interference due to co-elution.
- D Initial result exceeded calibration range, reported data are based on analysis of a dilution.
- H Non-homogenous samle matrix affecting RPD and/or QC.
- I Manual Integration was performed.
- L Duplicate sample relative precent difference (RPD) exceeds QC limits.
- M Anomalous results due to matrix interference
- P Peaks manually split.
- Q1 QC out of limits but still oK
- Q2 Quality Control outside QC limits. Data considered estimate.
- Q3 CCV was above the acceptance criteria. Non-detect samples are considered acceptable.
- Q4 CCV was below the acceptance criteria, however the sample still exceeds the regulatory limit.
- R Marginal Exceedence.
- U Reported result is an estimate. The analyte was detected above the calibration range.
- X Problems with initial analysis, reported data are from reinjection of prepared sample.
- <LOQ Results below the Limit of Quantitation Compound not detected



Science First. ORELAP ID: 4101 OLCC#: 010-10233216933

20756 High Desert Court STE 6, Bend, OR 97701 (541) 299-2008

Cranberry Blood orange kegs FD

Lab ID: B230621-02RE1

Ablis CBD

Harvest / Process Lot: keg.cbo.174 **METRC Batch ID:** Keg.cbo.174

METRC Sample Tag: 01 Date Sampled: 06/09/23 Date Printed: 06/15/23

Potency Analysis

Analytical Method: JA-Potency-Proprietary SOP JA_009 Potency Analysis by HPLC-UV-Vis


Cannabinoids	mg/g	LOQ	Notes
THCA	< LOQ	0.0133	
delta 9-THC	< LOQ	0.0133	
delta 8-THC	< LOQ	0.0133	
CBDA	< LOQ	0.0133	
CBGA	< LOQ	0.0133	
CBD	0.141	0.0133	
CBG	< LOQ	0.0133	
CBN	< LOQ	0.0133	
CBC	< LOQ	0.0133	
THCV	< LOQ	0.0133	
Total CBG	< LOQ	0.0133	
Total Cannabinoids	0.142	0.0133	

Total THC < LOQ mg/g

Total CBD 0.141 mg/g

<LOQ - Results below the Limit of Quantitation

Acid form of THC/CBD are decarboxylated by heat, lose 12% of original mass as CO2. Result = *bioactive*
"Total" Cannabinoid accounts for decarboxylation and moisture content. Total THC = [(THCA×0.877) + Δ9THC] / (100%-MC)



Science First. ORELAP ID: 4101 OLCC#: 010-10233216933

20756 High Desert Court STE 6, Bend, OR 97701 (541) 299-2008

Cranberry Blood orange kegs FD

Ablis CBD


Laboratory ID: B230621-02RE1

Quality Control Potency

Batch: B23F113 - BB Potency

Blank(B23F113-	BLK1)						
Analyte	Result	LOQ	Units	%Recovery Limits	Extracted	Analyzed	Notes
THCA	< LOQ	0.179	mg/g		06/12/23 14:55	06/13/23 08:31	
delta 9-THC	< LOQ	0.179	mg/g		06/12/23 14:55	06/13/23 08:31	
CBGA	< LOQ	0.179	mg/g		06/12/23 14:55	06/13/23 08:31	
CBDA	< LOQ	0.179	mg/g		06/12/23 14:55	06/13/23 08:31	
CBD	< LOQ	0.179	mg/g		06/12/23 14:55	06/13/23 08:31	
CBN	< LOQ	0.179	mg/g		06/12/23 14:55	06/13/23 08:31	
CBG	< LOQ	0.179	mg/g		06/12/23 14:55	06/13/23 08:31	
delta 8-THC	< LOQ	0.179	mg/g		06/12/23 14:55	06/13/23 08:31	
CBC	< LOQ	0.179	mg/g		06/12/23 14:55	06/13/23 08:31	
Total CBG	< LOQ	0.179	mg/g		06/12/23 14:55	06/13/23 08:31	
THCV	< LOQ	0.179	mg/g		06/12/23 14:55	06/13/23 08:31	

LCS(B23F113-E	BS1)						
Analyte	% Recovery	LOQ	Units	%Recovery Limits	Extracted	Analyzed	Notes
THCA	94.4	1.19	mg/g	90-110	06/12/23 14:55	06/13/23 08:31	
delta 9-THC	106	1.19	mg/g	90-110	06/12/23 14:55	06/13/23 08:31	
CBDA	96.4	1.19	mg/g	90-110	06/12/23 14:55	06/13/23 08:31	
CBD	98.8	1.19	mg/g	90-110	06/12/23 14:55	06/13/23 08:31	
delta 8-THC	99.9	1.19	mg/g	90-110	06/12/23 14:55	06/13/23 08:31	



Science First. ORELAP ID: 4101 OLCC#: 010-10233216933

20756 High Desert Court STE 6, Bend, OR 97701 (541) 299-2008

Cranberry Blood orange kegs FD

Ablis CBD

Laboratory ID: B230621-02RE1

Notes and Definitions

- B Analyte detected in method blank, but not associated samples.
- B2 Analyte detected in sample and associate methold blank.
- C Interference due to co-elution.
- D Initial result exceeded calibration range, reported data are based on analysis of a dilution.
- H Non-homogenous samle matrix affecting RPD and/or QC.
- I Manual Integration was performed.
- L Duplicate sample relative precent difference (RPD) exceeds QC limits.
- M Anomalous results due to matrix interference
- P Peaks manually split.
- Q1 QC out of limits but still oK
- Q2 Quality Control outside QC limits. Data considered estimate.
- Q3 CCV was above the acceptance criteria. Non-detect samples are considered acceptable.
- Q4 CCV was below the acceptance criteria, however the sample still exceeds the regulatory limit.
- R Marginal Exceedence.
- U Reported result is an estimate. The analyte was detected above the calibration range.
- X Problems with initial analysis, reported data are from reinjection of prepared sample.
- <LOQ Results below the Limit of Quantitation Compound not detected