

Science First. ORELAP ID: 4101 OLCC#: 010-10233216933

20756 High Desert Court STE 6, Bend, OR 97701 (541) 299-2008

Ablis MCT Oil 8oz

Lab ID: B230726-09 & B230726-10

Ablis CBD

Harvest / Process Lot: 7/27/23

METRC Batch ID: 2023.07.27-MCT.013 METRC Sample Tag: 2023.07.27-MCT.013

Date Sampled: 07/28/23 **Date Printed:** 08/4/23

Potency Analysis

Analytical Method: JA-Potency-Proprietary SOP JA_009 Potency Analysis by HPLC-UV-Vis

Cannabinoids	mg/g	LOQ
THCA	<loq< td=""><td>0.118</td></loq<>	0.118
delta 9-THC	<loq< td=""><td>0.118</td></loq<>	0.118
delta 8-THC	<loq< td=""><td>0.118</td></loq<>	0.118
CBDA	<loq< td=""><td>0.118</td></loq<>	0.118
CBGA	<loq< td=""><td>0.118</td></loq<>	0.118
CBD	2.88	0.118
CBG	<loq< td=""><td>0.118</td></loq<>	0.118
CBN	<loq< td=""><td>0.118</td></loq<>	0.118
CBC	<loq< td=""><td>0.118</td></loq<>	0.118
THCV	<loq< td=""><td>0.118</td></loq<>	0.118
Total CBG	<loq< td=""><td>0.118</td></loq<>	0.118
Total Cannabinoids	2.88	0.0118


Total THC

<LOQ mg/g

Total CBD
2.88 mg/g
CBD RPD: 2.08%

Acid form of THC/CBD are decarboxylated by heat, lose 12% of original mass as CO2. Result = *bioactive* "Total" Cannabinoid accounts for decarboxylation and moisture content. Total THC = [(THCA \times 0.877) + Δ 9THC] / (100%-MC)

<LOQ - Results below the Limit of Quantitation



Science First. ORELAP ID: 4101 OLCC#: 010-10233216933

20756 High Desert Court STE 6, Bend, OR 97701 (541) 299-2008

Ablis MCT Oil 8oz

Lab ID: B230726-09

Ablis CBD

Harvest / Process Lot: 7/27/23

METRC Batch ID: 2023.07.27-MCT.013 **METRC Sample Tag:** 2023.07.27-MCT.013

Date Sampled: 07/28/23 **Date Printed:** 08/4/23

Potency Analysis


Analytical Method: JA-Potency-Proprietary SOP JA_009 Potency Analysis by HPLC-UV-Vis

Total THC < LOQ mg/g

Total CBD 2.91 mg/g

<LOQ - Results below the Limit of Quantitation

Acid form of THC/CBD are decarboxylated by heat, lose 12% of original mass as CO2. Result = *bioactive* "Total" Cannabinoid accounts for decarboxylation and moisture content. Total THC = $[(THCA \times 0.877) + \Delta 9THC] / (100\% -MC)$



Science First. ORELAP ID: 4101 OLCC#: 010-10233216933

20756 High Desert Court STE 6, Bend, OR 97701 (541) 299-2008

Ablis MCT Oil 8oz

Ablis CBD


Laboratory ID: B230726-09

Quality Control Potency

Batch: B23G257 - BB Potency

Blank(B23G257	-BLK1)						
Analyte	Result	LOQ	Units	%Recovery Limits	Extracted	Analyzed	Notes
THCA	< LOQ	0.104	mg/g		07/31/23 11:19	07/31/23 15:36	
delta 9-THC	< LOQ	0.104	mg/g		07/31/23 11:19	07/31/23 15:36	
CBGA	< LOQ	0.104	mg/g		07/31/23 11:19	07/31/23 15:36	
CBDA	< LOQ	0.104	mg/g		07/31/23 11:19	07/31/23 15:36	
CBD	< LOQ	0.104	mg/g		07/31/23 11:19	07/31/23 15:36	
CBN	< LOQ	0.104	mg/g		07/31/23 11:19	07/31/23 15:36	
CBG	< LOQ	0.104	mg/g		07/31/23 11:19	07/31/23 15:36	
delta 8-THC	< LOQ	0.104	mg/g		07/31/23 11:19	07/31/23 15:36	
CBC	< LOQ	0.104	mg/g		07/31/23 11:19	07/31/23 15:36	
Total CBG	< LOQ	0.104	mg/g		07/31/23 11:19	07/31/23 15:36	
THCV	< LOQ	0.104	mg/g		07/31/23 11:19	07/31/23 15:36	

LCS(B23G257-BS	61)						
Analyte	% Recovery	LOQ	Units	%Recovery Limits	Extracted	Analyzed	Notes
THCA	94.2	0.553	mg/g	90-110	07/31/23 11:19	07/31/23 15:36	
delta 9-THC	93.9	0.553	mg/g	90-110	07/31/23 11:19	07/31/23 15:36	
CBDA	93.9	0.553	mg/g	90-110	07/31/23 11:19	07/31/23 15:36	
CBD	94.4	0.553	mg/g	90-110	07/31/23 11:19	07/31/23 15:36	
delta 8-THC	110	0.553	mg/g	90-110	07/31/23 11:19	07/31/23 15:36	



Science First. ORELAP ID: 4101 OLCC#: 010-10233216933

20756 High Desert Court STE 6, Bend, OR 97701 (541) 299-2008


Ablis MCT Oil 8oz

Ablis CBD

Laboratory ID: B230726-09

Notes and Definitions

- B Analyte detected in method blank, but not associated samples.
- B2 Analyte detected in sample and associate methold blank.
- C Interference due to co-elution.
- D Initial result exceeded calibration range, reported data are based on analysis of a dilution.
- H Non-homogenous samle matrix affecting RPD and/or QC.
- I Manual Integration was performed.
- L Duplicate sample relative precent difference (RPD) exceeds QC limits.
- M Anomalous results due to matrix interference
- P Peaks manually split.
- Q1 QC out of limits but still oK
- Q2 Quality Control outside QC limits. Data considered estimate.
- Q3 CCV was above the acceptance criteria. Non-detect samples are considered acceptable.
- Q4 CCV was below the acceptance criteria, however the sample still exceeds the regulatory limit.
- R Marginal Exceedence.
- U Reported result is an estimate. The analyte was detected above the calibration range.
- X Problems with initial analysis, reported data are from reinjection of prepared sample.
- <LOQ Results below the Limit of Quantitation Compound not detected



Science First. ORELAP ID: 4101 OLCC#: 010-10233216933

20756 High Desert Court STE 6, Bend, OR 97701 (541) 299-2008

Ablis MCT Oil 8oz FD

Lab ID: B230726-10

Ablis CBD

Harvest / Process Lot: 7/27/23

METRC Batch ID: 2023.07.27-MCT.013 **METRC Sample Tag:** 2023.07.27-MCT.013

Date Sampled: 07/28/23 **Date Printed:** 08/4/23

Potency Analysis

Analytical Method: JA-Potency-Proprietary SOP JA_009 Potency Analysis by HPLC-UV-Vis


Cannabinoids	mg/g	LOQ	Notes
THCA	< LOQ	0.118	
delta 9-THC	< LOQ	0.118	
delta 8-THC	< LOQ	0.118	
CBDA	< LOQ	0.118	
CBGA	< LOQ	0.118	
CBD	2.85	0.118	
CBG	< LOQ	0.118	
CBN	< LOQ	0.118	
CBC	< LOQ	0.118	
THCV	< LOQ	0.118	
Total CBG	< LOQ	0.118	
Total Cannabinoids	2.85	0.0118	

Total THC < LOQ mg/g

Total CBD 2.85 mg/g

LOQ - Results below the Limit of Quantitation

Acid form of THC/CBD are decarboxylated by heat, lose 12% of original mass as CO2. Result = *bioactive* "Total" Cannabinoid accounts for decarboxylation and moisture content. Total THC = $[(THCA \times 0.877) + \Delta 9THC] / (100\% -MC)$



Science First. ORELAP ID: 4101 OLCC#: 010-10233216933

20756 High Desert Court STE 6, Bend, OR 97701 (541) 299-2008

Ablis MCT Oil 8oz FD

Ablis CBD


Laboratory ID: B230726-10

Quality Control Potency

Batch: B23G257 - BB Potency

Blank(B23G257	-BLK1)						
Analyte	Result	LOQ	Units	%Recovery Limits	Extracted	Analyzed	Notes
THCA	< LOQ	0.104	mg/g		07/31/23 11:19	07/31/23 15:36	
delta 9-THC	< LOQ	0.104	mg/g		07/31/23 11:19	07/31/23 15:36	
CBGA	< LOQ	0.104	mg/g		07/31/23 11:19	07/31/23 15:36	
CBDA	< LOQ	0.104	mg/g		07/31/23 11:19	07/31/23 15:36	
CBD	< LOQ	0.104	mg/g		07/31/23 11:19	07/31/23 15:36	
CBN	< LOQ	0.104	mg/g		07/31/23 11:19	07/31/23 15:36	
CBG	< LOQ	0.104	mg/g		07/31/23 11:19	07/31/23 15:36	
delta 8-THC	< LOQ	0.104	mg/g		07/31/23 11:19	07/31/23 15:36	
CBC	< LOQ	0.104	mg/g		07/31/23 11:19	07/31/23 15:36	
Total CBG	< LOQ	0.104	mg/g		07/31/23 11:19	07/31/23 15:36	
THCV	< LOQ	0.104	mg/g		07/31/23 11:19	07/31/23 15:36	

LCS(B23G257-F	3S1)						
Analyte	% Recovery	LOQ	Units	%Recovery Limits	Extracted	Analyzed	Notes
THCA	94.2	0.553	mg/g	90-110	07/31/23 11:19	07/31/23 15:36	
delta 9-THC	93.9	0.553	mg/g	90-110	07/31/23 11:19	07/31/23 15:36	
CBDA	93.9	0.553	mg/g	90-110	07/31/23 11:19	07/31/23 15:36	
CBD	94.4	0.553	mg/g	90-110	07/31/23 11:19	07/31/23 15:36	
delta 8-THC	110	0.553	mg/g	90-110	07/31/23 11:19	07/31/23 15:36	



Science First. ORELAP ID: 4101 OLCC#: 010-10233216933

20756 High Desert Court STE 6, Bend, OR 97701 (541) 299-2008

Ablis MCT Oil 8oz FD

Ablis CBD

Laboratory ID: B230726-10

Notes and Definitions

- B Analyte detected in method blank, but not associated samples.
- B2 Analyte detected in sample and associate methold blank.
- C Interference due to co-elution.
- D Initial result exceeded calibration range, reported data are based on analysis of a dilution.
- H Non-homogenous samle matrix affecting RPD and/or QC.
- I Manual Integration was performed.
- L Duplicate sample relative precent difference (RPD) exceeds QC limits.
- M Anomalous results due to matrix interference
- P Peaks manually split.
- Q1 QC out of limits but still oK
- Q2 Quality Control outside QC limits. Data considered estimate.
- Q3 CCV was above the acceptance criteria. Non-detect samples are considered acceptable.
- Q4 CCV was below the acceptance criteria, however the sample still exceeds the regulatory limit.
- R Marginal Exceedence.
- U Reported result is an estimate. The analyte was detected above the calibration range.
- X Problems with initial analysis, reported data are from reinjection of prepared sample.
- <LOQ Results below the Limit of Quantitation Compound not detected